

All data contained is preliminary and is subject to change as more information is reported to Ohio Department of Health (ODH). Data is as of 11:00pm on 2/16/2022. Cases from previous days are likely to change as more information is entered. Caution should be exercised as data is subject to change. Numbers may differ from ODH depending on time data was accessed.

For questions regarding this report, please contact: Amanda Archer, MPH <u>aarcher@cantonhealth.org</u> Jessica Boley, RD, LD <u>iboley@cantonhealth.org</u> Chelsea Sadinski, MPH SadinskiC@starkhealth.org







A joint collaboration between Stark County Public Health Agencies Final 2.17.2022

## Stark County Epi Situational Report-COVID-19 Table 1 as of: 2/17/2022 12:00PM

### Next report scheduled: 2/24/2022

Cases Reported			
Data from 11/24/2021-2	12-weeks)	Ū	
Positive/Confirmed	22,039		Pos
Hospitalized	984	4.46%	Но
ICU Admissions	11	0.05%	ICL
Deaths in Confirmed			De
Cases	289	1.31%	Со
Probable Cases	4,858		Pro
Deaths in Probable			De
Cases	39		Cas

Cases Reported to Stark LHDs						
Cumulative Data as of 2/17/2022 12:00						
Positive/Confirmed	65,996					
Hospitalized	3,915	5.93%				
ICU Admissions	191	0.29%				
Deaths in						
Confirmed Cases	1,450	2.20%				
Probable Cases	13,205					
Deaths in Probable						
Cases	225					

Descriptive Statistics for Stark County Confirmed Cases: Data from 11/24/2021-2/17/2022

Gender					
	Confirmed Cases Deaths				
Male	9,709	163			
Female	12,271	55.7%	126		
Unknown	59	0.3%	0		
Total	22,039		289		

Ethnicity					
	Hispanic	Non-Hisp	Unknown*		
Count	371	15,913	5,755		
%	1.7%	72.2%	26.1%		

Race							
			Asian/Pacific	American		Multiple	
	White	Black	Islander	Indian/Alaskan Native	Other	Races	Unknown*
Count	14,887	1,905	163	32	578	458	4,016
%	67.5%	8.6%	0.7%	0.1%	2.6%	2.1%	18.2%

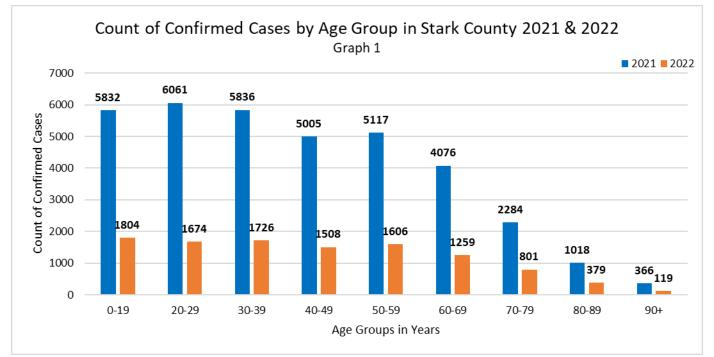
\*Unknown counts includes refused to answer responses

Hospitalization Information for Stark County Confirmed Cases-Cumulative Counts

ł	lospitalized		If hosp	italized, in ICU?		Discharged from Hospital		Hospital
Yes	3,915	5.9%	Yes	191	5%	ICU	139	
No	57,040	86.4%	No	3,724	95%	Other	1496	
Unknown	5,041	7.6%	Some cases maybe discharg		scharged due			
							to death.	

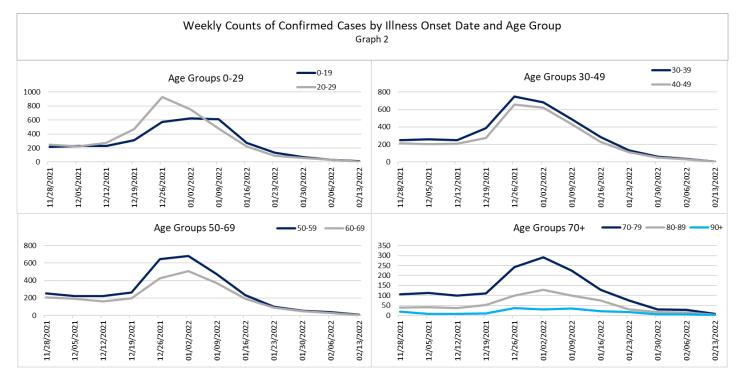
## Stark County Vaccination Update as of 2/17/2022

<b>Current Vaccination Groups Eligible</b>	Vaccine Started	Vaccine Completed	
	210,383		
Persons aged 5 and over	56.77% of population	53.21% of population	

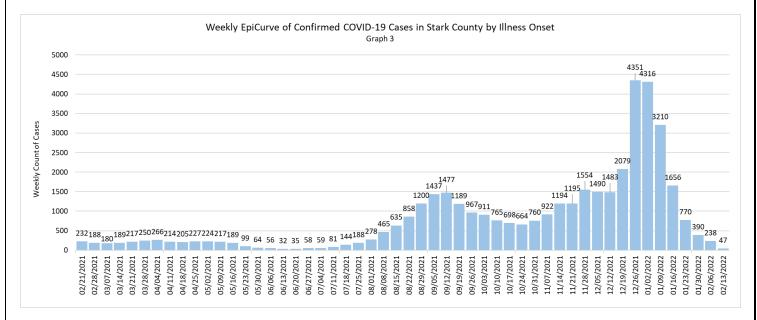


Graph 1 shows the cumulative number of confirmed cases by age group for 2021 and 2022. There are 2 from 2021 and 2 from 2022 confirmed case in which date of birth is currently unknown and not shown in graph above.

Graph 2 shows a breakdown of confirmed cases by week by age groups. As with all data contained in this report, caution is advised when looking at the past 2-3 weeks of data due to delays in testing results. Only 12 weeks of data is shown in graphs below. Please be aware that all 4 graphs have differing y-axis (vertical axis) to best show differences in case counts from week to week.

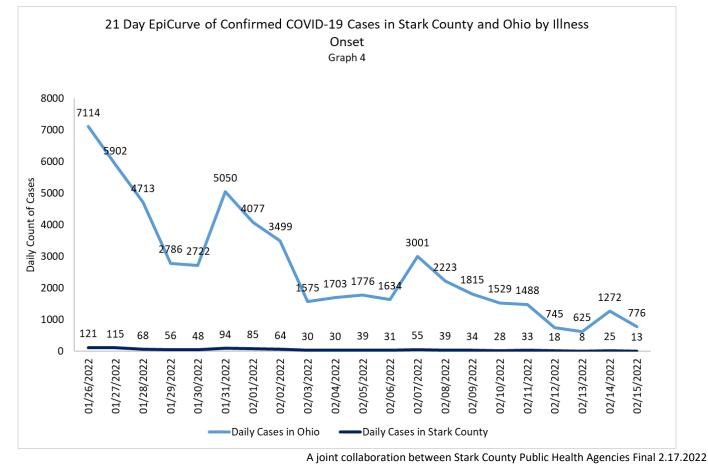


A joint collaboration between Stark County Public Health Agencies Final 2.17.2022

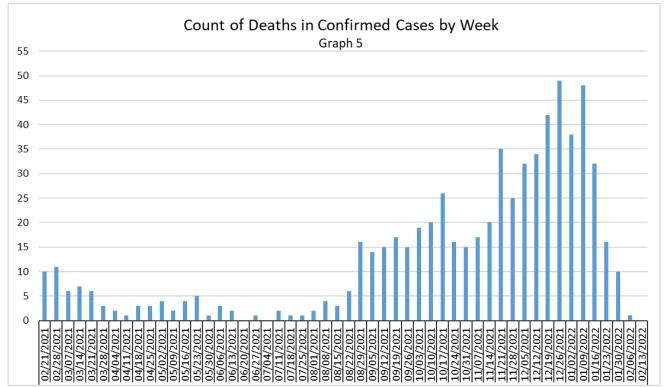


Graph 3 shows the EpiCurve which displays the total number of laboratory-confirmed cases per week, based on the illness onset date for Stark County. If the illness onset date is not available, the earliest known date is utilized, which could be the date the specimen was collected, the date of the test results or the date reported to the local health department. Counts will change as additional information is collected. Stark County's first confirmed case reported an illness onset date of 2/25/2020 but graph only contains 52 weeks of data.

To help highlight short-term daily changes, Graph 4 shows daily counts of laboratory confirmed cases for a 21-day period.

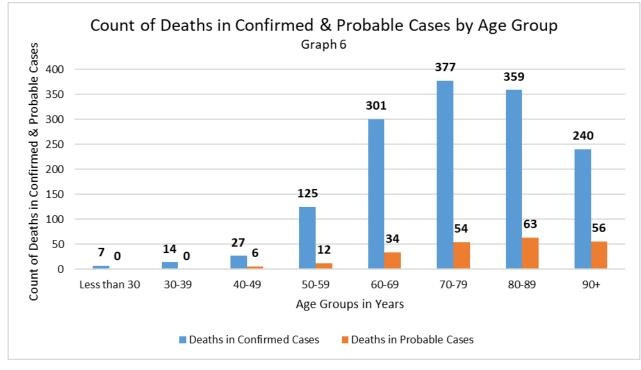


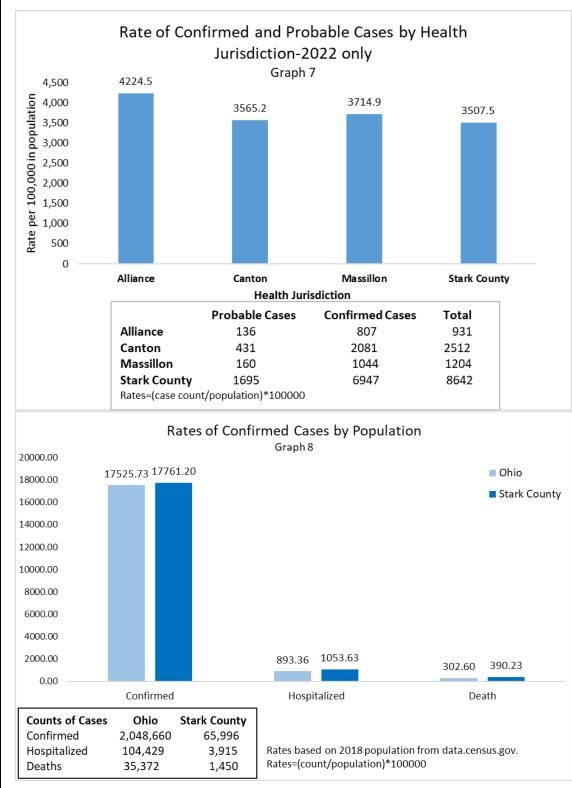
# $P_{age}4$



Graph 5 is a breakdown of death counts in laboratory-confirmed cases by week in which the death occurred. Includes only deaths reported to the local health department as of 12:00 pm on 2/17/2022. This isn't an automated process which is why it may be a week or longer for a death to be documented. **Please see last page of report for additional information regarding deaths.** 

Graph 6 shows the breakdown in deaths in confirmed and probable cases by age group.





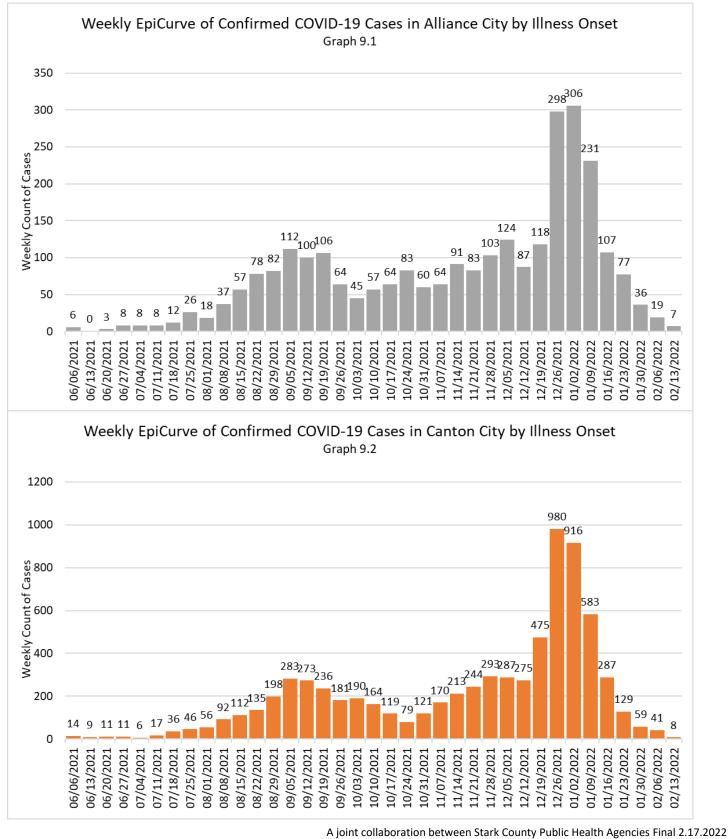
Graph 7 shows the rate of cumulative confirmed and probable cases by Stark County jurisdictions. Alliance, Canton and Massillon jurisdictions covers those within those particular city limits. Stark County jurisdiction covers all other areas outside of those three city limits. Rates calculated by 2018 population census data.

Graph 8 shows the rates dependent on the 2018 population in Ohio and Stark County. This graph works to compare cases in different populations by normalizing the cases per 100,000 persons.

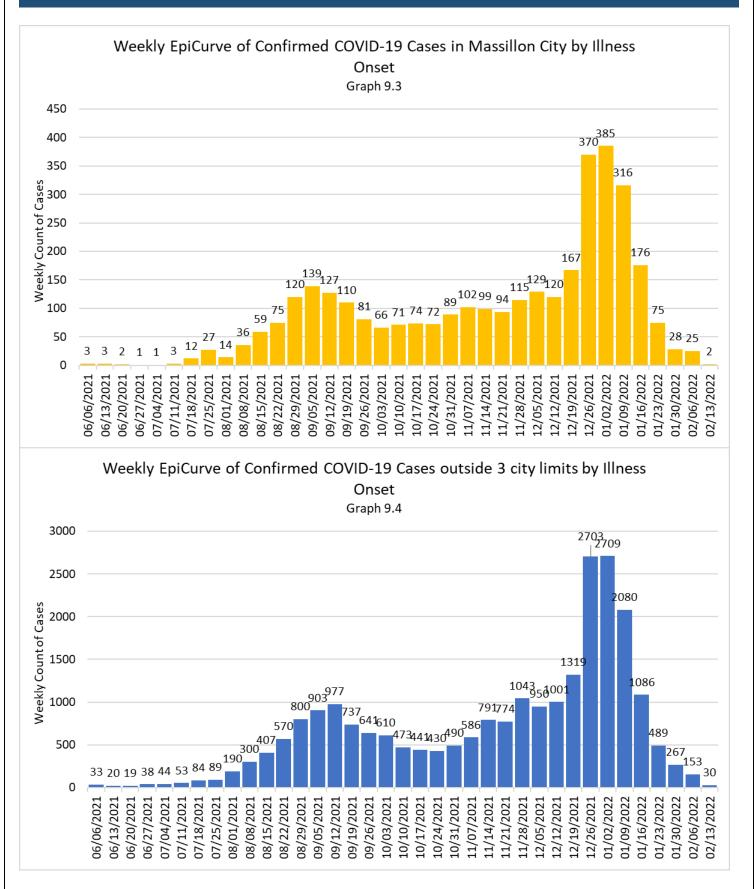
- Stark County's rate of laboratory confirmed cases is 1.0x higher than those in Ohio.
- Stark County's rate of laboratory confirmed cases who require hospitalization is 1.2x higher than Ohio's rate.
- Stark County's rate of death due to COVID-19 complications is 1.3x higher than Ohio's rate.

 ${}^{\mathsf{Page}}6$ 

To give health jurisdictions a clearer picture of cases within the 3 city limits and outside of those city limits, new graphs have been added. Graphs 9.1, 9.2, 9.3 are for each of the 3 city centers in Stark County. Graph 9.4 is for cases that occurred in residents outside of the 3 city limits. Please be aware that all 4 graphs have differing y-axis (vertical axis) to best show differences in case counts from week to week.



Page /



A joint collaboration between Stark County Public Health Agencies Final 2.17.2022

Page 8

Background from www.cdc.gov: Coronavirus disease 2019 (COVID-19) is a respiratory illness that can spread from person to person. The virus that causes COVID-19 is a novel coronavirus that was first identified during an investigation into an outbreak in Wuhan, China.

Case definitions revised 9/22/2021

Confirmed

• Meets confirmatory laboratory evidence.

o NOTES: Asymptomatic infections are reportable as confirmed cases. In some cases, a SARS-CoV-2 genomic sequencing result may be available without an associated positive PCR result. These records should be classified as a confirmed case; however, public health action may be limited as SARS-CoV-2 genomic sequencing assays are non-diagnostic tests and generally not CLIA-validated.

Probable

• Meets presumptive laboratory evidence AND was reported on or after November 1,2020; OR

o For reports received prior to November 1, 2020: meets presumptive laboratory evidence AND either clinical criteria OR epidemiologic linkage; OR

• Meets clinical criteria AND epidemiologic linkage with no confirmatory or presumptive laboratory testing performed for SARS-CoV-2; OR

• Meets vital records criteria with no confirmatory laboratory evidence for SARS-CoV-2.

Counts and rates are based on date of illness onset. If onset date is unknown, the earliest known date is utilized. Any rates based on counts less than 10 are considered unreliable and caution should be exercised when interpreting. Due to testing restrictions, data may be skewed. Report compiled by Canton City Public Health.

Data is sourced from: coronavirus.ohio.gov, ODH data warehouse, and census.gov. "These data were provided by the Ohio Department of Health. The Department specifically disclaims responsibility for any analyses, interpretations or conclusions."

Beginning March 2, 2021, ODH changed from using Ohio Disease Reporting System (ODRS) for mortality data to utilizing Electronic Death Registration System (EDRS) data. This allows only deaths which have been verified by the CDC's National Center for Health Statistics (NCHS) to be included on the ODH website. This data is not updated daily. For the time being, Stark County will continue to utilize mortality data for ODRS with the disclaimer that data is considered preliminary and subject to change.

For information regarding test priorities, please visit: <u>https://coronavirus.ohio.gov/static/docs/COVID-19-Testing-Guidance.pdf</u>

For information regarding testing sites, please visit: <u>https://coronavirus.ohio.gov/wps/portal/gov/covid-19/testing-ch-centers/</u>

For information on Restart Stark, including guidance and resources for Stark County, please visit: <u>https://coronavirus-response-stark-county-resources-starkcountyohio.hub.arcgis.com/</u>

For information on testing Statewide, please visit: <u>https://coronavirus.ohio.gov/wps/portal/gov/covid-19/dashboards/key-metrics/testing</u>

For information on vaccinations, please visit: <u>https://coronavirus.ohio.gov/wps/portal/gov/covid-19/covid-19-vaccination-program</u>